


Isola

M -600







Isola

Wooden frame	Load-bearing parts made of dried beech, 16mm chipboard, upholstered cardboard, 18mm veneer, raw Lesonit 3mm.
Seat surface	Combination of firm foam and highly elastic HR foam, cushions filled with feathers, 300g thermodynamically processed cotton, wave spring.
Backrest	Anatomically shaped, highly elastic foam, cushions filled with feathers, rubber straps, adjustable headrest.
Leg frame	Wooden foot frame made of beech, stained and lacquered. 6 colors are available. Another option: made of chromed metal.
Function	No additional functional possibilities.
Cover material	Just like you can choose your sofa set, you can also choose the material. There is a wide selection of imported fabrics and cowhide leather available.



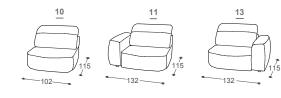
High | 75/98 Seat high | 42 Seat depth | 61

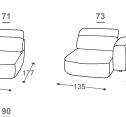
 \sum

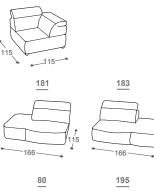
##

JUU

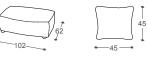
B







135



Index / Legende









Elastic webbing / Elastische Gurte



